Hotel Attack Analytics - Helpind HOSPITALITY Hotels Mitigate Terrorism Ricks CONFERENCE 2016 FEBRUARY 22.2A. 2016.





PRESENTERS



Jeff M. Moore, PhD CEO, Muir Analytics, purveyor, SecureHotel

- PhD, Thai counterinsurgency (COIN), University of Exeter, UK 2011
- MA (US mil history), BA (political science,) ECU
- Planning cell, US Army, Plans and Operations Division (G-3,) Pentagon
- Professor CT/COIN, National Defense University
- Executive protection, Angelina Jolie, London 2012 Olympics, etc.
- Books, Spies for Nimitz, and The Thai Way of Counterinsurgency
- Writer, UPI, Jane's, Proceedings, Small Wars Journal, Naval History, World Refining, Asia Inc.
- Briefs, DIA, PENT, Thai SF & NSC, U.S. Chamber of Commerce in SG, London's IISS, the FBI, etc.
- US Army, hand picked, SME for COIN Army/Marine Corps COIN manual upgrade
- Personal experience with terrorism, Pentagon, 9-11





Hotel Attack Analytics - Helbind HOSPITALITY Hotels Mitigate Terrorism Risks CONFERENCE 2016 FEBRUARY 22.2A. 2016.





AGENDA





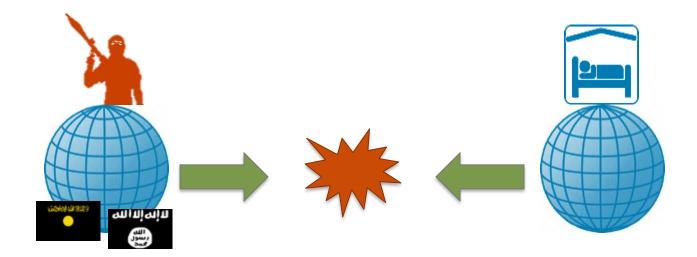














- + 43% in 2013
- + 35% in 2014
- + 81% fatalities in 2014

32,727 KIA via 13,463 attacks in 2014







Hotels are in the line of fire

Dublin, Ireland Ouagadougou, Burkina Faso Hurghada, Egypt Bamako, Mali Paris, France, Alfortville, France Londonderry, Northern Ireland, UK Davao del Norte, the Philippines San Salvador, El Salvador Narathiwat, Thailand Sousse, Tunisia Baghdad, Iraq Mahabad, Iran



Regency Hotel

Splendid Hotel

Bella Vista Hotel and Resort

Radisson Blu

Le Petit Cambodge, Appart'City hotel

Waterfoot Hotel

Holiday Oceanview Samal Resort

Sheraton

Top Asia Hotel

Hotel Riu Imperial Marhaba

Cristal Grand Ishtar, Warwick Babylon

Tara Hotel









Oliver Hotel Dec '13 Danok, Thailand \$2 m



Marriott
Sep '08
Islamabad, Pakistan
\$20 m
\$33.6 m
DiFederico suit



Taj Mahal Nov '08 Mumbai, India \$28.4 m \$29.2 m Will Pike suit



Thomas Cook
Jun '15
\$30 m in losses
Tour operator, not
even prop owner
Suit underway

"Liability insurance premiums are the fastest growing expense for hotel owners."

PKF Hospitality Research





















Use threat intelligence to help reduce these risks







..."5 Ws"...

violence

lawsuits <

calibrate insurance

protect business development

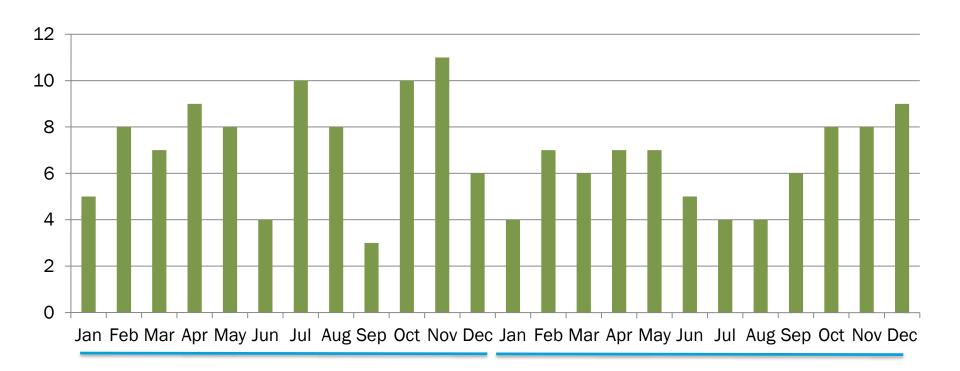






Big picture threat intelligence

Attacks per month (undisclosed time period)









Big picture threat intelligence

Attacks per region (undisclosed time period)









Big/intermediate picture threat intelligence

Attacks per country (undisclosed time period)



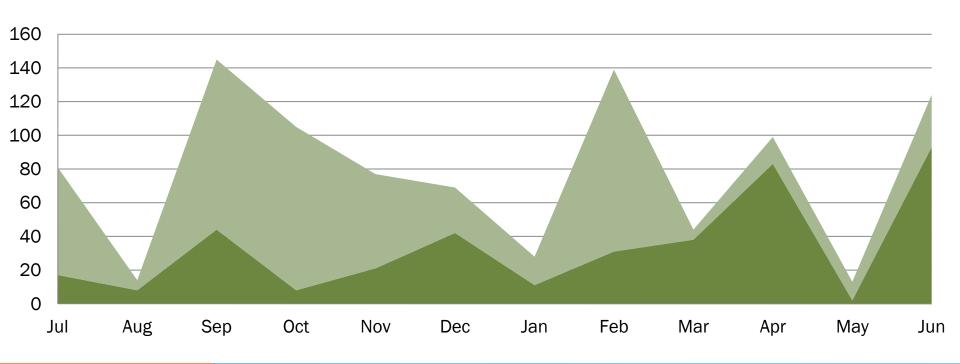






Big picture threat intelligence

Hotel attack casualties (undisclosed time period)









Tactical picture threat intelligence

Hotel attack tactics (undisclosed time period)



5 most used attack tactics

- 1. Planted bombs
- 2. XYZ
- 3. XYZ
- 4. XYZ
- 5. Raids w/explosives



Median used 5 attack tactics

- 1. XYZ
- 2. Bus bombs
- 3. Kidnapping raids
- 4. XYZ
- 5. Placed bombs



Least used 5 attack tactics

- 1. Shootings @ hotel
- 2. Bombs thrown from cars
- 3. XYZ
- 4. Missiles
- 5. XYZ

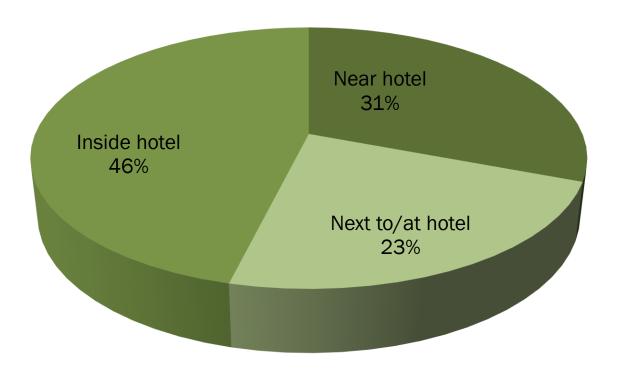






Tactical picture threat intelligence

Placement of explosives/bombs (undisclosed time period)










...and scores of other analytics via 20+ variables...



...Hotel attack trends by country, city...



...Direct vs. indirect hotel attack trends...






Strike Times



...Top attack time trends vs. lowest attack time trends...



...What group attacked, and why...?

...all based on case studies, 400+ attacks...







Questions?

Dr. Jeff M. Moore, PhD CEO, Muir Analytics (muiranalytics.com) drjeffmm@gmail.com jmoore@muiranalytics.com 1-410-353-6403



